

Removable dentures retained by C-Tech implants

Kristian Gerga DDS, Private practice, Banatsko Novo Selo, Serbia Case report

Short Description

Male patient, age 33.

In the first session all teeth in upper and lower jaw were extracted.

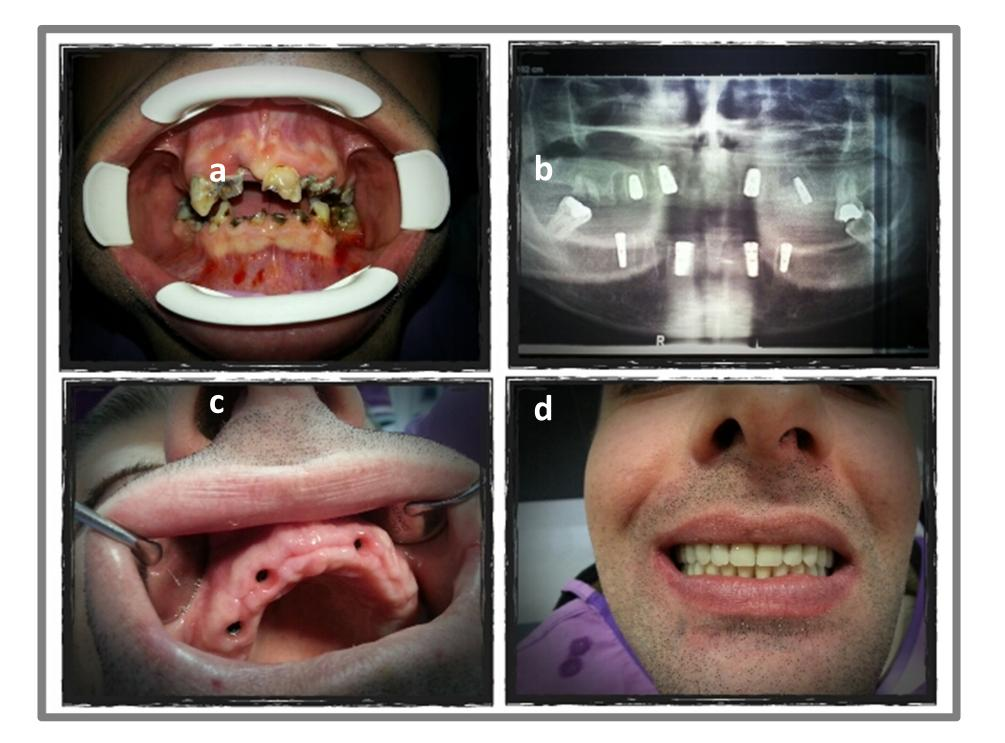
One Stage procedure has been performed with 4 GL

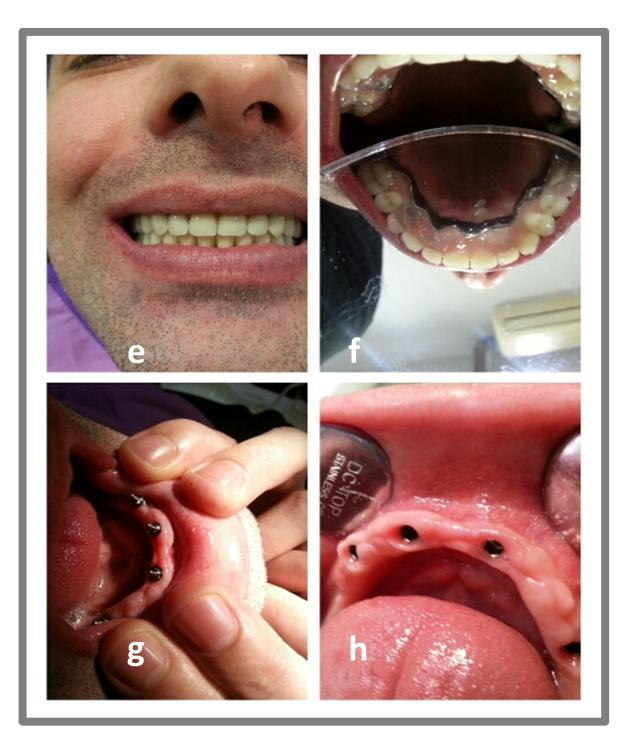
C-Tech Implants in upper jaw and 1 GL C-Tech and 3 EL C-Tech in lower jaw.

In the same session were placed PEEK Healing Abutments.

Prosthetic procedure with C-Tech O-Ball Attachment System was performed 6 months later.

Removable dentures retained by implants have been made in mandible and maxilla.





Picture description

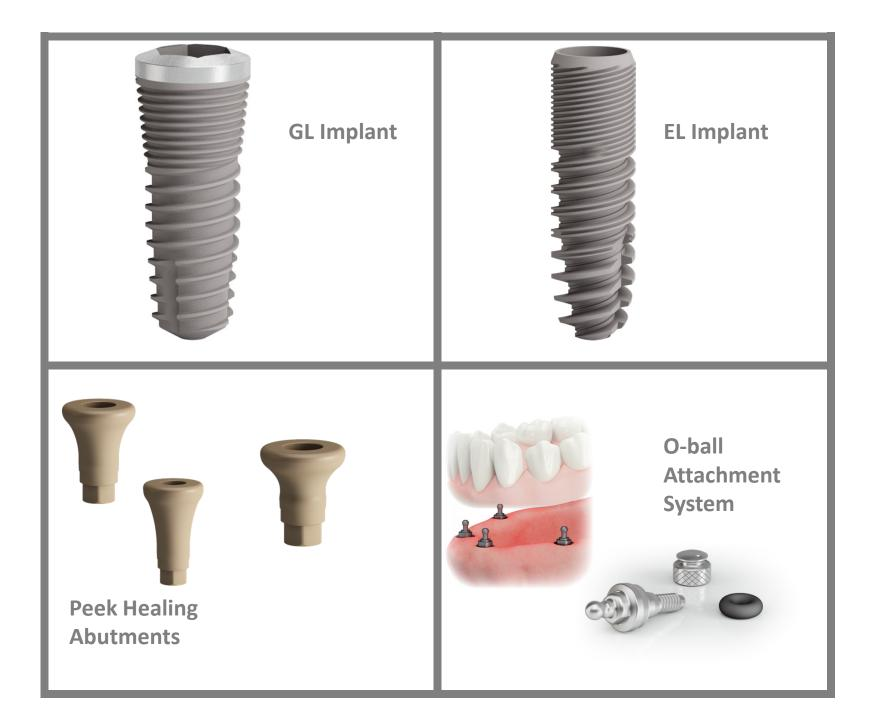
- a- Preoperative status
- b-Implants (Orthopantomograph)
- c, h- Gingiva after 6 months of heeling period
- d, e, f- Finale result- rehabilitation with implant retained removable dentures
- g- O-ball Abutments



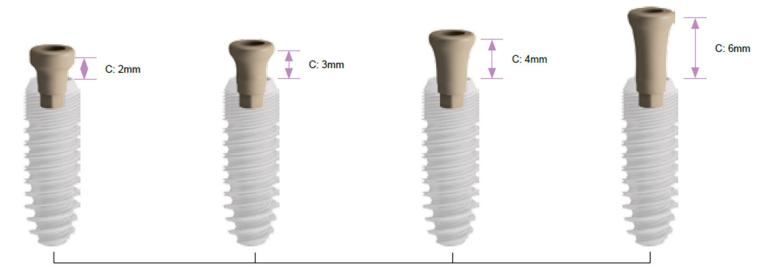
Matherial

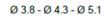
- GL Implants
- EL Implants
- Peek Healing Abutments
- O-ball Attachment System





Peek Healing Abutments





- Accomodates subcrestal implant seating
- Uses 1.25 prosthetic driver
- Tightening torque 15 Ncm
- Material: PEEK
- Includes prosthetic screw

